
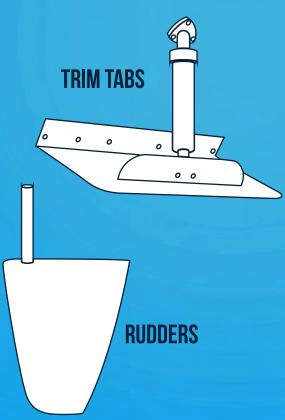
WORKS GREAT ON...





...AND MORE!

OTHER ANTIFOULING PRODUCTS

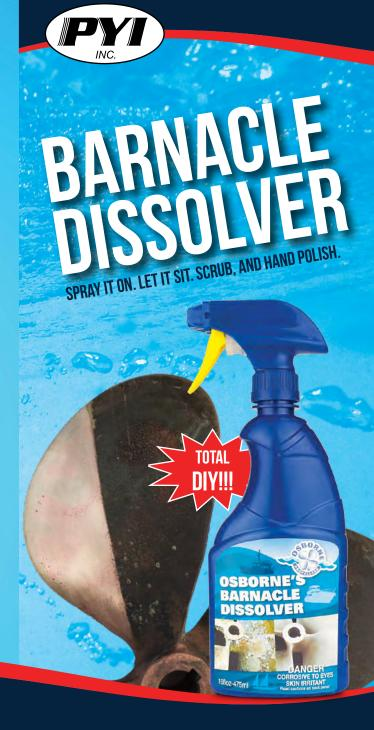
AVAILABLE FROM



Velox Plus is an antifouling paint developed to protect propellers, stern drives, shafts, outdrives, struts, jet pumps and other metallic parts immersed in the water.



Sonihull is a environmentally friendly system that does not introduce metals or chemicals to the environment. Save money and fuel with Sonihull Ultrasonic Antifouling!



PYI INC.

12532 Beverly Park Road Lynnwood, WA 98087 (425) 355-3669 info@pyiinc.com

GET SOCIAL WITH US!









BARNACLE DISSOLVER

The Barnacle Dissolver was created to enable boat owners to get cost effective, professional results when cleaning propellers and running gear. Boaters can now safely and effectively remove barnacles and other stubborn marine growth from their propellers, trim tabs, shafts and rudders without the use of power tools or harsh, volatile chemicals.

Barnacle Dissolver's unique organic salt compound is non-corrosive to the skin and releases no noxious fumes.

Using power tools to remove barnacles and other growth will result in a loss of metal and impact the structural integrity and balance of the propeller. Barnacle Dissolver will help increase the longevity of your propeller and other running gear.

TOOLS NEEDED

- Paint scraper
- Scotch Brite
- 60 grit sanding sponge
- Eye / hand protection (recommended)

DIY MARINE GROWTH MAINTENANCE

- Barnacle Dissolver works to loosen and lift stubborn marine growth.
- Effective organic salt based alternative to Hydrochloric acid.
- Designed for cleaning Running gear (shafts, rudders, trim tabs and propellers).
- Simply spray it on, let it sit and then lightly scrub, polish and rinse.
- Non-corrosive to skin.
- Safe for fiberglass and gel coat.
- Removes less metal material than power tools.
- Improves performance of your propeller resulting in better boat speed and fuel consumption.

EASY TO APPLY



STEP 1

Coat entire surface in Barnacle Dissolver



STEP 2

Wait 30-45 seconds



STEP 3

Scrape away all marine growth



STEP 4

Rinse









Treated with Barnacle Dissolver



