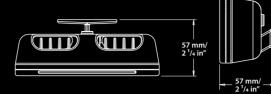

Spreader Light 12

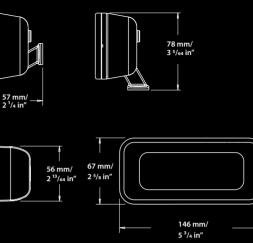
The new SL12 comes in two versions; Flush Mount and Bracket Mount allowing functionality and smooth styling for a wide range of applications.

> The very powerful SL12 has built in thermo control to monitor heat and will automatically ramp itself down if left on during excessively hot days. The SL12 is available in flush or bracket mount versions. Both versions of the light are easy to install, offering a fantastic output and a neat appearance. Manufactured in marine grade aluminium and powder coated with a stainless steel or white bezel.









Technical Specifications

- Cable length 2 metres (6 feet)
- Current draw less than 2 amps @ 12 volt dc
- Reverse polarity protected
- Available in flush or bracket mount
- 8000k White
- Long life, high output 12 LED light engine
- White or S/S bezel
- Can accept 12 or 24 volt dc

- Recommended for any vessel where guality deck lighting is essential housing with scratch resistant polymer lens
- Powder coated aluminium
- Very wide beam to illuminate large areas
- 2 year warranty



Brilliant White

- Color temperature 8000
- Fixture Lumens : 2000 lm