

BG-AP-1, BG-AP-2, BG-AP-4

High Water & Alarm Panels

SPEC SHEET







OVERVIEW

BG-AP-1 (High Water Alarm)

The BG-AP-1 High Water Alarm Panel is a convenient way to be alerted of a high water detection event in your vessel. The BG-AP-1 features 1 visual alarm light and 1 audible 97 dB alarm speaker. The operating voltage of the BG-AP-1 is 9-36 Vdc. The BG-AP-1 also comes with optional mute switch terminals. The BG-AP-1 is easy to integrate into your current high water alarm system with easy terminal connectors for ground and the alarm wire. The BG-AP-1 is compatible with Blue Guard Innovations BG-HW and BG-SWA alarm outputs. The BG-AP-1 comes with four #4 ½" 316 stainless steel mounting screws.

BG-AP-2, BG-AP-4 (Alarm Panel)

The BG-AP-2 and BG-AP-4 Alarm Panels are a convenient way to be alerted of multiple vessel alarms on one centralized panel. The BG-AP-2 features 2 visual alarm lights and 1 audible 97 dB alarm speaker. The operating voltage of the BG-AP-2 and BG-AP-4 is 9-36 Vdc. Both alarm panels come with optional mute switch terminals. The BG-AP-4 features 4 visual alarm lights and 1 audible 97 dB alarm speaker. The BG-AP-2 and BG-AP-4 easily integrate into your current vessels alarms systems with easy terminal connectors for ground and alarm wire(s). The BG-AP-2 and BG-AP-4 are compatible with Blue Guard Innovations BG-HW, BG-SWA, BG-One, and BG-Oil alarm outputs. The BG-AP-2 and BG-AP-4 each comes with four #4 ½" 316 stainless steel mounting screws.

FEATURES

LED Display

BG-AP-1 — 1 Light BG-AP-2 — 2 Lights

BG-AP-4 – 4 Lights

Audio Alarm

Audible 97 dB alarm, with optional Mute switch terminals

Rear Electrical Board

With detailed labels

Operating Voltage

9 - 36 Vdc

Max Current Draw


-22°F - 158°F / -30°C - 70°C

Dimensions


 $(W \times H \times D) - 2.7 \text{ in } \times 2.1 \text{ in } \times 2.0 \text{ in}$

REAR ELECTRICAL BOARD


BG-AP-1 (High Water Alarm)



BG-AP-2 (Alarm Panel)



BG-AP-4 (Alarm Panel)



- ① **GND**Supply Negative
- 2 AL1 High Water / Alarm Input 1
- 3 AL2
 Alarm Input 2
- 4 AL3
 Alarm Input 3
- 5 AL4 Alarm Input 4
- 6 MUTE (Optional)
 Optional mute switch terminal